

Mors Smitt Railway technology Engineered solutions

Optimizing rolling stock LCC & RAMS





Mors Smitt Railway Technology Engineered solutions

From design to solution

Engineered solutions



Optimizing rolling stock LCC & RAMS

Designing, updating and improving electrical control systems to the latest standards and state-of-the-art technologies improve the life cycle costs (LCC) of rolling stock. Reliability will improve and long term availability of technology is guaranteed by Mors Smitt. We design easy maintainable products and solutions that comply to the latest health and safety standards

using the latest eco-friendly materials. Optimized energy consumption contributes to a cleaner environment.

Mors Smitt solutions contribute to an optimized environmental performance of rolling stock offering rail operators real competitive advantages.

Perfect solutions

New built or retro-fit, Mors Smitt will deliver a perfect and competitive on time solution for any onboard challenge of space limitations and technical requirements. No matter the size or quantities.

We understand the need for integrated specialised and optimised electrical solutions when (spare) parts are no longer available or improvement in e.g. energy efficiency or reduction of weight and space is required.

Always listening carefully

In close cohesion with you, the best configuration of power distribution, protection components, relays and contactors will be selected to get the optimum result.

Our experience

Our experienced engineers have thorough knowledge of train components & technologies, and we can design, develop, test and deliver your solutions to the latest railway standards and directives. All research & development, engineering, manufacturing, assembly and testing will be done inhouse in one of our own factories in France and The Netherlands.

Winning strategy

The company strategy for the future is based upon further responsible development and expansion of our high quality components and solutions, responding to tomorrow's needs in the many current sectors we serve. It is based upon putting the skills and talents of its staff to work for company, clients and mankind. Keeping that part of the world's operation for which it plays a role, working successfully, without question and without failure.









Would this benefit you?

- Lower maintenance costs
- Less downtime
- Quick installation and replacement times
- Easy maintainability
- Long term availability
- Improved reliablility
- Improvement in energy efficiency
- Easy upgradeable systems
- Reduction of weight and space
- Environmental compliant & sustainable product design

- Compliance to the latest safety regulations
- Extension of life expectancy
- Replacement obsolete components
- Up to date installation drawings / documentation
- A solid quality assurance plan
- On time delivery, within budget
- Improvement of passenger comfort & satisfaction

Mors Smitt is the answer to your request



We offer you

- Circuit diagrams • Space enveloppe
 - Preferred electrical interfacing or
- Send us your old panel /
- component for rehabilitation

- Quotation within 1 week
- Tested prototype
 - ≤ 16 weeks

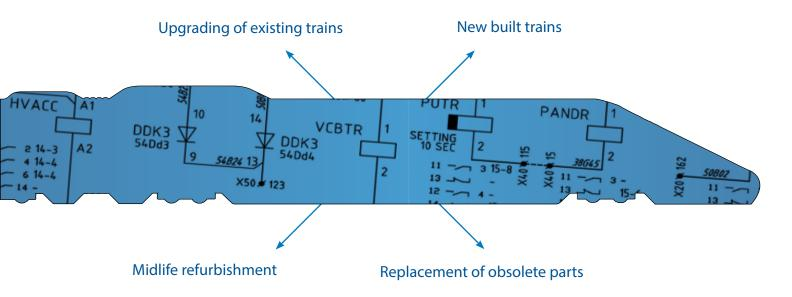








We offer state-of-the-art engineered solutions for





Products

- Relay / contactor panels
- Electrical distribution boards
- Power distribution systems
- PCB modules
- Form Fit Function solutions
- Build to print solutions
- Customized solutions



Services

- Turn key project management
- Quality assurance planning
- Engineering
- CAD & 3D inventor design
- On site commissioning
- After sales service
- Manuals & training









Market know-how

- Experience on the railway market:
- 50 years components • 25 years in supply complete electrical distribution panels
- Comprehensive, practical know-how and design to railway standards and directives
- Co-design with major rolling stock builders
- Experienced ,creative and motivated engineers in all disciplines, e.g. electrical, electronic, mechanical, software etc
- Expertise in safety-critical circuit design up to SIL4
- In depth knowledge of train components & technologies

Commitment

IRIS certified

50 9001

150 14001

ertification

- ISO 9001:2008 certified
- Quality, no concessions
- On time, within budget delivery
- **Customer focussed**
- Flexible approach
- LCC, RAMS design

Global supplier

- World wide support
- Multiple factory sites
- & support centres



Solutions for

- New built
- Upgrading existing trains
- Midlife refurbishment
- Retrofit of old parts
- Replacement of obsolete parts

Responsibility

- ISO 14001 certified
- Focus on environmental performance Minimizing carbon
- footprints
- **Recyclable packing**
- Waste reduction



Innovative

Use of state-of-the-art design, testing & manufacturing technologies












Commitment to quality

Minimum LCC

In house research & development, engineering, manufacturing, assembly and testing.


Environmental test facilities





100% functional test





Shock & vibration test facilities



Component testing



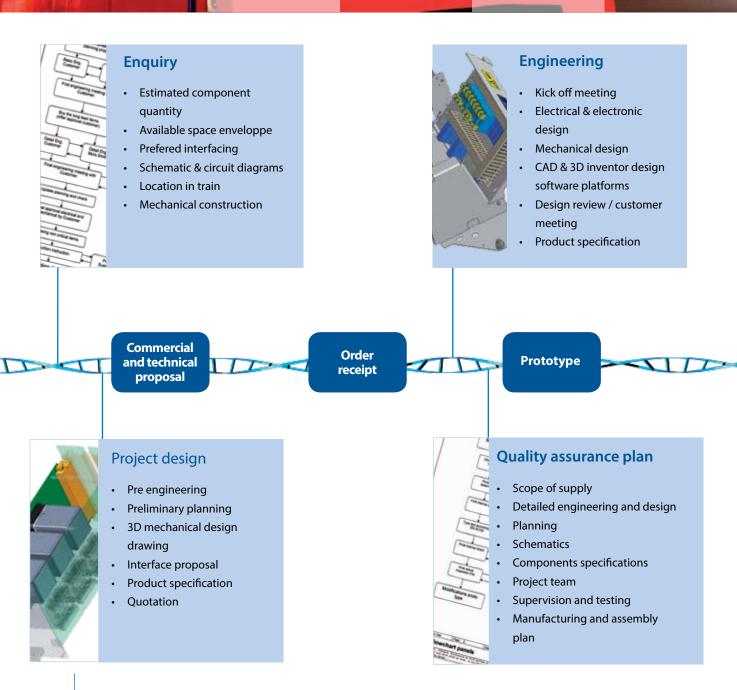
Pre-testing







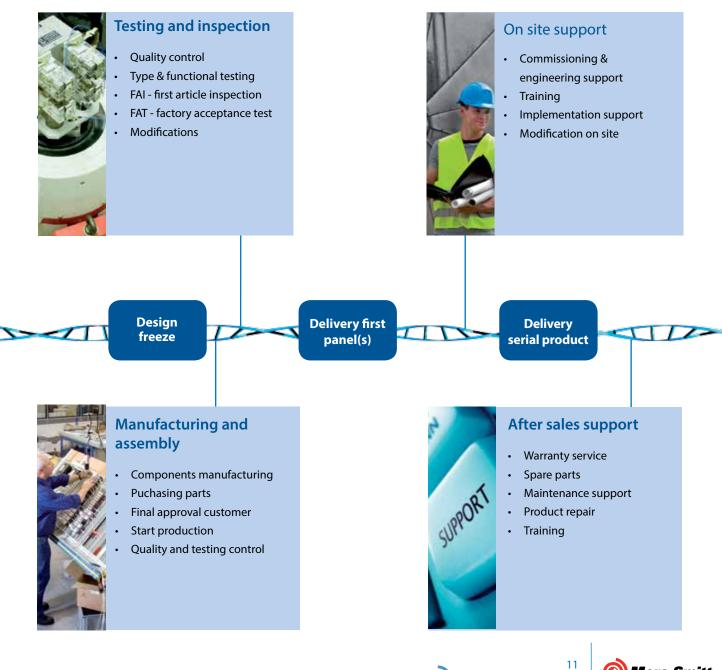
Our capabilities



Mors Smitt A Wabtee Company 10 www.morssmitt.com







MORS

www.morssmitt.com

Mors Smitt

 \mathbf{O}

Your benefits

Reliability

- >50 years of railway experience
- Huge installed base
- Proven reliable, less downtime
- Preferred supplier major trainbuilders / operators

Availability

- Long term availability of components and solutions
- Global presence
- World wide professional support
- Inhouse R&D, engineering, manufacturing and testing

2

Optimizing RAMS ↓ LCC

Maintainability

- 'No maintenance' design
- Plug & play solutions
- Modular & flexible design
- Quick installation and replacement

12

Safety

- Railway type tested
- 100% functional testing
- Quality assurance to IRIS
- Railway directive compliancy







Railway compliancies

EN 50155 Electronic equipment used on rolling stock EN 50264-1

Rolling stock power & control cables IEC 60571 Electronic equipment use on railway vehicles IEC 60077 Electronic equipment for rolling stock IEC 60947

Low voltage switch gear and control gear IEC 61373

Rolling stock equipment - Shock & Vibration EN 50121

Electromagnetic compatibility for railway applications NF F16-101/102, TS 45545-2

Fire behaviour - railway rolling stock

European protection class standard (IP. class) IEC 60068-2 Salt/Mist, Damp/Heat

Quality Assurance

IRIS ISO 9001:2008 ISO 14001

Project references

HVAC panels Trainline panels Relay moduls (PCB) Light control (PCB) Power distribution panel Relay door control panel Power distribution panel Power distribution panel Platform edge detection Brake fault PCB Power (MCB) distribution panels Brake fault relay panel Relay cradle Deadman relay control panel

LIRR - USA NJT - USA MarschBahn - Germany Traxx locomotives - Germany Dutch Railways - Netherlands CL455 - UK BB47500 SNCF - France Marta - USA Marta - USA SSL LULtd. - UK WAMATA - USA SLRT - Singapore





SSL - Sub Surface Line

MCB panels

The electronic distribution panels (AC & DC panel) for the SSL project of Bombardier for transport for London have been developed in close cooperation with Bombardier. Bombardier Transportation provided the schematics and space limitations. Mors Smitt provided a creative solution.

Especially for this project a smart mechanical construction was developed resulting in easy assembly in the trains. In addition Mors Smitt was very closely involved with the integration of the solution to optimise the performance of the panel. A tilting panel was designed to place beneath a seat on the train. This way the available space as well as the operating possibilities are combined without making concessions to the maintainability of the panel.

Installation

Bombardier selected a construction where the earth leakage module is combined with a circuit breaker to guarantee the optimum user safety.

The MCB panels are connected to the train wiring with connectors. The installation of the panels was simple and fast, plug & play. The MCB panels were 100% tested before delivery. Delivery per trainset was 'just in time' according to Bombardier planning.



Train builder

BOMBARDIER


Operator LULtd. - London











3D design of panel

esign



The ultra reliable hydraulic magnetic miniature circuit breakers from Mors Smitt are used.



Smart hinge construction for easy access during maintenance.



Special connectors are used for quick installation of the panel.

Scope of project SSL

Project duration No. of panels

Circuit breakers Earth leakage Connectors

Length of the wiring No. of crimp connections No. assembly hours 2009 - 2015 2.792 pieces

32.000 pieces 5.000 pieces 7.500 pieces

70 km 225.000 pieces Ca. 21.000 h







Built-to-print electrical distribution panels

Mors Smitt was selected by Alstom as the turn key supplier of the electrical distribution panels for the RE Lötschberg project.

Mors Smitt offered the following services: parts procurement, detail engineering, implementation modifications, manufacturing of the panels, 100% testing of the panels (in house test computer) and supply of the panels to the trainbuilder. Our inhouse testcomputercheck offers the following functionalities:

- All connections (min, nom, max. voltage)
- Isolation resistance test
- High voltage withstand test



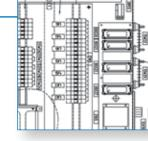














Panel design



Printed wiring (wire number and wire location) and cable ducts are applied.



Turnkey solutions offered, also foreign parts purchasing.



Mors Smitt D-U200 high reliability relays are used.

Scope of project RE Lötschberg:

Project duration No. of panels	2007 - 2009 • 13 trains x 5 types panels • 8 trains x 5 types panels
МСВ	2.100 pieces
Relay	2.100 pieces
Contactors	1.650 pieces
Length of the wire No. of crimp connections No. assembly hours	50 km 47.000 pieces Ca. 3.150 h



0 • ----S Φ

S Ð

MORS








Deadman control panel

A deadman system (vigilance, alertness, drivers safety device, SIFA, VACMA) monitors the drivers alertness and applies the emergency brakes when the driver is not responding to indications given by the system. Deadman systems are defined by UIC standard UIC-641.

The deadman uses a timed cycle to repeatedly test the driver for allertness. Under normal circumstances the driver has to push a pedal at all times, to show its presence to the system. At given intervals the system lights up an indicator light to instruct the driver to release the pedal for a brief moment. If the driver responds by doing so, the time cycle is reset and the cycle repeats itself. However, if the driver does not respond to the light, after some time an audible signal is given. Again, if the driver responds to this by briefly releasing the pedal, the cycle is reset and starts all over again. If the driver does not respond to the audible alarm, the emergency brakes are applied to stop the train.

- Monitoring of drivers alertness
- Indications given by system when driver have to respond
- Applies emergency brakes if driver is not responding















Cable duct, wire numbering printed on the wire and Harting connectors are used.



High quality Mors Smitt instantaneous, flashing & time delay relays are applied.

Scope of project deadman control:

Project duration	2002 - 2003
No. of panels	555
Trains	275 (Mat <i>'</i> 64)
Relays	6.105 pieces
Panel assembly time	4.440 h
Installation time	2.200 h

Since date of use no failures are recorded



Mors Smitt time delay relays with safety contacts (WNT, weld no transfer) have been selected.









Electrical distribution boards

For the Hyundai Rotem SEPTA project Mors Smitt designed the complete electrical distribution board fitted in a small space envelope. Especially for this train situation, with key points like low maintenance, plug and play connection and two sides reachable, a special design was made. Hyundai Rotem provided the train schematics and Mors Smitt designed the complete system and the mechanical design for the electrical distribution board.

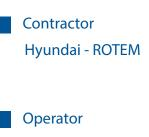
Mors Smitt designed 4 separate panels which were mounted together in a square box. All connections are separate on a terminal panel on the square box and easy to reach. Two of the panels act as doors to give access to the other (inner) panels. The board is made according to the SEPTA required standards. Every wire has a ferrule and sleeve with a destination code and wire number.

Installation

Hyundai Rotem and Mors Smitt selected a configuration with MCB's, D-U relays and contactors in one square electrical distribution board. Where possible Mors Smitt used cage clamp connections for fast mounting and low maintenance. For connection of the train wiring to the electrical distribution board X-com connections were used. (fast, easy mounting and low cost).

Mors Smitt assisted Hyundai Rotem with commissioning on site. All electrical distribution boards were fully tested (100%) before shipping to SEPTA. The delivery was according a pre delivery schedule from Hyundai Rotem USA.






SEPTA Philadelphia











0 • ----S Ð



Sturdy wiring and cable layout



Cable ducts offer flexibility, easy maintenance



Panel mount, rear wiring, spring terminal relay sockets

Scope of project SEPTA:

Project duration	2008 - 2011
No. of panels	120 pieces
Circuit breakers	7.600 pieces
DU relays	7.000 pieces
Timer relays	500 pieces

Length of the wiring: Terminals No. of crimp connections: Ca. 160.000 pieces No. assembly hours:

20 pieces .600 pieces .000 pieces 00 pieces

90 km Ca. 52.500 pieces Ca. 11.500 h







19" relay rack panels

19" relay rack panels were developed for RATP Paris Metroline 1 to provide an interface between train and new platform screen doors. These panels asure safe stopping of trains in subway stations alligned with the screen doors.

The relay rackpanels control train stopping when access doors are enabled to open, transmit information about the side to operate towards fixed installation, ensure test and trouble shooting functions for maintenance purposes.

Installation

Mors Smitt provided an onboard compact and safe package. We kept strict manufacturing and testing deadlines, such as ten racks every two weeks to be installed by RATP technicians, in order to keep the Paris metro line 1 in normal operation.

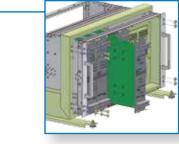












3D design of the relay racks



19" rack panels



Removable circuit boards

Scope of RATP Metroline 1:

Projects duration No. of racks

Schedule

360 racks 10 racks/2 weeks

2006 - 2007

R&D & assembly time

5.000 h







• ----S Φ

0



Electrical relay boards

In Singapore Mors Smitt refurbished ordered by Hyundai Rotem type C151 metro cars. The 20 years old trains were refurbished; all the panels were replace by new panels with new type relays. Through the lack off basic train information it was a challenge to design the circuit diagrams of the panels. Mors Smitt has been several times on site to check and compare the existing diagrams with the new design. To relieve the customer, a turnkey construction for delivery of the relay panels was choosen in 5 different configurations. This was succesfull due to good teamwork between Hyundai Rotem, SMRT and Mors Smitt.

Installation

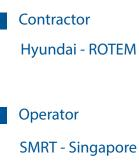
Mors Smitt selected the correct relays to replace the existing relays after analysing the

contact load and contact quantity. There are 5 different configuration panels, each of them designed for its own application in the train. The implementation and commissioning was part of the contract. For easy mounting and connection to the train we used cage clamp and X-com technology for terminals and relay sockets. Black printed identification on the white wiring was provided. Before delivery of the panels each panel was 100% functionality tested on our automatic test system.

Modification

During the production phase several modification requests were succesfully executed. By using swing batches of complete trainset panels and the X-com quick connectors the job was done 'quick and easy'.









24







с б

e s i



Wire identification by unique, individual printed wires



Spring terminal connection



Optimal flexibility by coded connectors. Integrated jumper feature.

Scope of project SMRT:

Project duration No. of panels

DU relays Special relays Diode modules Contactors

Length of the wiring

2005 - 2008 660 pieces

20.000 pieces 3.000 pieces 1.200 pieces 1.800 pieces

95 km



25




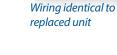
Form-fit-function replacement

MTR corporation experienced in the airport express many intermittend failures with 'industrial' type miniature contactors / block relays.

Due to the open construction of these relays dust collected inside the relay causing intermittend contact failure. Mors Smitt developed, based on its high quality 8 pole railway relay, a form, fit and function replacement.

The Mors Smitt solution fitted exactly in the space envelope of the old relays and the existing wiring could be identically connected to the Mors Smitt solution.





0 N

5

e a

a n b

C



Operator

MTRC - Hong Kong



Identical mounting as replaced unit





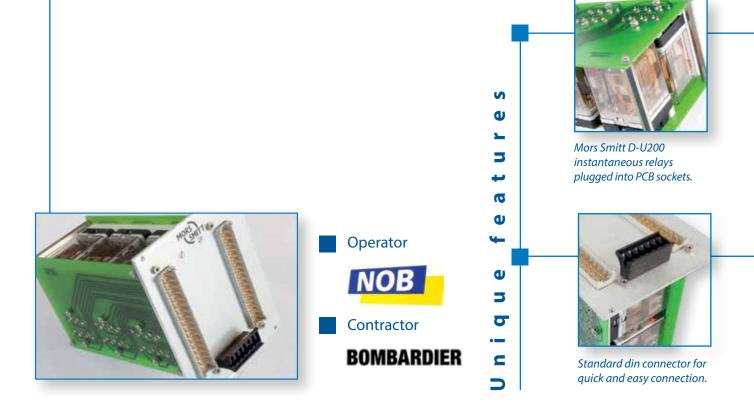




Free configurable relay module

The Mors Smitt challenge for the Nord-Ostsee-Bahn was to develop a compact module that had 24 contacts, max. 3U high (available slot), with standard available connectors on the front and all functionalities free configurable.

The module comprises of 6 pieces high quality 4 contact D-U200 / DGG-U200 relays. Also time delay relays as well as special function relays can be placed in these modules.









Retro-fit, function addition & wiring

For RATP Paris metrolines 7, 8 and 13, relay blocks for door opening and closing as well as general speed control and braking were developed for new trains as well as existing trains with additional functionalities. The solution contributed to time reduction of trains between stations and met increasing passenger traffic demand.

The project consisted of ready-to-install relay blocks inside the trains, integrating two blocks:

One for timing and one for control into one timing relay block to reduce space and adding extra functionalities on existing trains.

Installation

Mors Smitt provided a cost effective package of new and retrofit solutions including blocks assembly, wiring and functionality tests ready to install by RATP technicians.

















3D design of panel



R&D for integration of timing board and relay function into one relay block unit for new and retrofit applications.



Use of ultra reliable safety critical relays B and C type for door, speed, and breaking control.



Relay blocks validated and ready to install for fast installation and easy maintenance.

Scope of RATP Metroline and 13 project:	e 7, 8
Project duration	2008 - 2011
No. of panels	435 blocks
B400 and C relays	3.960 relays
Length wiring	15 km
R&D & assembly time	1.800 h







Mors Smitt Railway Technology Engineered solutions

SALES OFFICES

FRANCE

Mors Smitt France SAS Tour Rosny 2, Avenue du Genéral de Gaulle, F - 93118 Rosny-sous-Bois Cedex, France T +33 (0) 1 4812 1440 F +33 (0) 1 4855 9001 E sales.msf@wabtec.com

HONG KONG

Mors Smitt Asia Ltd. 29/F., Fun Tower, 35 Hung To Road Kwun Tong, Kowloon, Hong Kong SAR T +852 2343 5555 F +852 2343 6555 E sales.msf@wabtec.com

THE NETHERLANDS

Mors Smitt B.V. Vrieslantlaan 6 3526 AA Utrecht, The Netherlands T +31 (0)30 288 1311 F +31 (0)30 289 8816 E sales.msbv@wabtec.com

UNITED KINGDOM

Mors Smitt UK Ltd. Graycar Business Park Barton under Needwood, Burton on Trent Staffordshire, DE13 8 EN, United Kingdom T +44 (0)1283 722 650 F +44 (0)1283 722 651 E sales.msuk@wabtec.com

USA

Mors Smitt Technologies Inc. 1010 Johnson Drive Buffalo Grove, IL 60089-6918, USA T +1 847 777 6497 F +1 847 520 2222 E salesmst@wabtec.com

Your local contact:

BRO-Eng. Solutions V1.6 Sep 2015



www.morssmitt.com